
1/16 DIN Autotune Controller



CN76000 Series



- Dual 4-Digit Display
- Autotune PID, PID, or On/Off Control
- Thermocouple Input with 1° or 0.1° Resolution
- RTD Input with 1° or 0.1° Resolution
- Scalable Voltage and Current Inputs
- Displays in °F, °C, or Engineering Units
- Password Protection

- Front-Panel Programming
- Relay, DC Pulse, AC SSR, Voltage, or Current Output(s)

Optional Features

- Analog Process or RS485 Digital Output
- Tracking/Non-Tracking Alarms


Additional Features

- Loop Break Protection
- Min/Max Indication
- Auto/Manual Operation
- Percent Output Indication
- Single-Segment Ramp and Soak



Compact, $\frac{1}{16}$ DIN Size, with NEMA 2, 3R, and 12 Rated Front Panel.





Convenient screw terminal connections.



The CN76000 ½ DIN controllers provide economical control for a wide variety of processes, including heating, cooling, and heat/cool. When used with the proper transmitters, these devices can also control pressure, flow, humidity, motion, or pH. The front panel is NEMA 2, 3R, and 12 rated for waterproof protection and is corrosion resistant.

The sophisticated design of the CN76000 incorporates the latest microprocessor and surface mount technology, compressing an unprecedented number of standard features into a compact ½ DIN package. The user can program control functions from the front panel; input types are DIP switch selectable. Multiple tuning modes allow the user to select from 3 standard tuning presets, manual tuning, or autotuning. Standard features include self-diagnosis with fault indication. Non-volatile memory retains all process parameters when power is off, without battery backup. Settings for the optional alarm are configurable. The alarm action may be defeated on startup, or until the process value exceeds the alarm setpoint. The power interrupt feature will reset on power-up if the alarm condition no longer exists.

Other standard features include min/max storage and display, auto/manual control, percent output indication, ramp and soak operation, 4 user-selectable security levels with password protection, and jumper-selected 5 Vdc pulse output to drive external solid state relays. Optional features include RS485 communications, process recorder output, and 4-stage setpoint.

Specifications

Inputs: Thermocouple, RTD, voltage or current; see input chart for ranges

Resolution: See range chart; voltage and current input models are fully field scalable to engineering units with up to 2 decimal places

Accuracy: ±0.25% span ±1 digit Input Impedance: 3 MΩ min, thermocouple; 200 μ A, RTD current; 249 Ω. current: 5 kΩ. voltage

Sensor Break Protection:

De-energizes control outputs to protect system

Loop Break Protection:

Error message is initiated on shorted sensor or open heater circuit; break time adjustable from off to 99 minutes

Loop Break Alarm: On alarm relay equipped units, unit can be programmed to alarm on loop break Setpoint Range: Selectable Displays: Dual 4-digit, 7-segment LED, 7.6 mm (0.3") high; process variable in red, setpoint in green Control Action: Reverse (heat) or direct (cool) action; selectable for single or dual setpoint models Control Modes: Time-proportioning and proportional control modes; selectable preset tune, autotune or manual PID, P, PI or PD with reset anti-windup

Proportional Band: 6 to 5000°F or equivalent °C units; 6 to 9990 for voltage/current inputs Integral Time:

0.1 to 99.9 minutes, or off **Derivative Time:**

Derivative Time: 0.01 to 99.99 minutes, or off Cycle Time: 2 to 80 s Approach Rate: Off to 99.99 min On-Off Control: Adjustable on-off differential 2° to full scale in 1° steps, 2 counts to full scale in 1-count steps (voltage/current inputs) Ramp and Soak: One ramp time and soak time each adjustable from 0 to 100 hours; end procedure can be set for HOLD or OFF

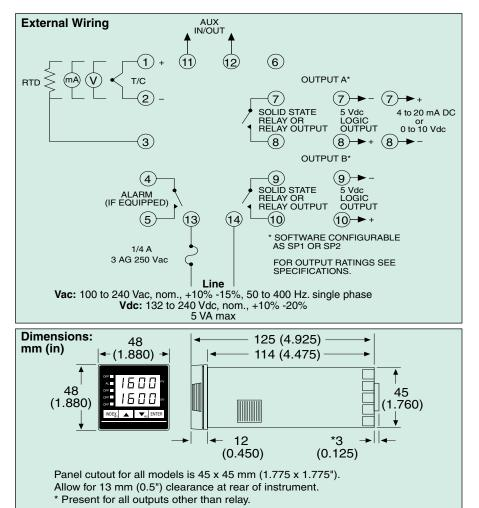
Power:

Vac: 100 to 240 Vac, nom., +10% -15%, 50 to 400 Hz. single phase Vdc: 132 to 240 Vdc, nom., +10% -20%

Power Consumption: 5 VA maximum

Line Voltage Stability:

±0.05% over supply voltage range **Temperature Stability:** 4 μ V/°C (2.3 μ V/°F) typical, 8 μ V/°C (4.5 μ V/°F) maximum



Common-Mode Rejection: 140 dB minimum at 60 Hz

Normal-Mode Rejection: 65 dB typical, 60 dB at 60 Hz

Isolation: Relay and SSR outputs are isolated; current, voltage and logic outputs must not share common grounds with the input **Memory:** Non-volatile; no batteries required

Mechanical Relay Output: SPST (form A), 3 A @ 250 Vac, resistive; 1.5 A @ 250 Vac, inductive; 250 VA pilot duty rating, 2 A @ 125 Vac or 1 A @ 250 Vac, % hp @ 125 Vac or 250 Vac Solid State Relay Output: 3.5 A up to 240 Vac at 25°C (77°F); derates to 1.25 A @ 55°C (131°F) Voltage Output: Non-isolated; 0 to 10 Vdc, 500 Ω minimum Current Output: Non-isolated; 0 to 20 mA, 600 Ω maximum; zero and span adjustable

DC Pulse Output:

Non-isolated; 5 Vdc @ 25 mA Operating Ambient: -10 to 55°C (-4 to 131°F); 0 to 90% RH up to 40°C (104°F), non-condensing; 10 to 50% at 55°C (131°F), non-condensing

Storage Ambient:

-40 to 80°C (-40 to 175°F) Alarms: 2 alarms operate the same relay; 3.0 A resistive 250 Vac; form A contact (SPST); field programmable for absolute (non-tracking) or deviation (tracking); can be set anywhere within the scaling of the controller; selectable inhibit and power interrupt; automatic/manual reset **Process Signal Output (Optional):** Linearized, non-isolated 0 to 10 Vdc @ 5 mA; user-selectable scale positioning of zero and full scale; scaling span is 50 to 11,998 counts **RS485** Communications (Optional): Unit with RS485 compatible communications (no CE rating for RS485 option) Dimensions: 48 H x 48 W x 125 mm D (1.88 x 1.88 x 4.925"); 115.3 mm (4.54") depth behind panel Panel Cutout: 45 mm (1.775") square; 1/16 DIN Weight: 227 g (8 oz) Front-Panel Ratings: NEMA 2, 3R and 12; dust and splash resistant

Input Types and Ranges

	Input Type	Range	Resolution	Range	Resolution
J DIN	Iron-constantan	-100 to 1600°F -100 to 990°F	1°F 0.1°F	-73 to 87°C -73 to 871°C	1°C 0.1°C
J	Iron-constantan DIN	-100 to 1600°F -100 to 990°F	1°F 0.1°F	-73 to 87°C -73 to 871°C	1°C 0.1°C
K	CHROMEGA [®] -ALOMEGA [®]	-200 to 2500°F -190 to 990°F	1°F 0.1°F	-129 to 137°C -129 to 990°C	1°C 0.1°C
Ε	CHROMEGA [®] -constantan	-100 to 1800°F -100 to 990°F	1°F 0.1°F	-73 to 982°C -73 to 990°C	1°C 0.1°C
Τ	Copper-constantan	-350 to 750°F -190 to 750°F	1°F 0.1°F	-212 to 398°C -212 to 398°C	1°C 0.1°C
R	OMEGALLOY® nicrosil-nisil	-100 to 2372°F -100 to 990°F	1°F 0.1°F	-73 to 1300°C -73 to 990°C	1°C 0.1°C
N*	Pt/13%Rh-Pt	0 to 3200°F	1°F	-17 to 1760°C	1°C
C *	Pt/10%Rh-Pt	0 to 3200°F	1°F	-17 to 1760°C	1°C
S	Pt/6%Rh-Pt/30%Rh	75 to 3308°F	1°F	24 to 1820°C	1°C
B	W/5%Re-W/26%Re	0 to 4208°F	1°F	-17 to 2320°C	1°C
RTD	100 Ω Pt 0 0385 curve	-328 to 1607°F -190 to 990°F	1°F 0.1°F	-200 to 875°C -190 to 875°C	1°C 0.1°C
RTD	100 Ω Pt 0 0392 curve	-328 to 1607°F -190 to 990°F	1°F 0.1°F	-200 to 875°C -190 to 875°C	1°C 0.1°C
RTD	120 Ω Ni	-112 to 608°F -112 to 608°F	1°F 0.1°F	-80 to 320°C -80 to 320°C	1°C 0.1°C
Process Current		0 to 20 mA, 4 to 20 mA [†]			
Process Voltage		0 to 5 Vdc, 1 to 5 Vdc [†]			

† Voltage and current inputs are fully scalable for zero and span.

Maximum setting range is -1999 to 9999 counts.

Options

Ordering Suffix	Description
-PV	Scalable recorder; output 0 to 10 Vdc
-485A**	RS485 communications

Note: Only 1 option may be installed in a unit. ** No CE rating for -485A option.



To Order				
Single Output Models				
Model No.	Output			
CN76(*)30	Relay/DC Pulse ^{††}			
CN76(*)20	DC pulse/AC SSR ⁺⁺			
CN76(*)50	0 to 20 mA			
CN76(*)60	0 to 10 Vdc			
Comes complete with mounting bracket and operator's manual.				

Comes complete with mounting bracket and operator's manual.

* Specify 0 for standard unit, 1 for alarm unit; for alarms, for an additional cost. †† These outputs are logic jumper selectable between relay and DC pulse, or between DC pulse and AC SSR.

Ordering Example: CN76030-485A, CN76000 controller with single relay/DC pulse output and optional RS485 communications.

Dual Output Models					
Model No.	Output 1	Output 2			
CN76(*)33	Relay/DC pulsett	Relay/DC pulse ^{††}			
CN76(*)22	DC pulse/AC SSR ⁺⁺	DC pulse/AC SSR ⁺⁺			
CN76(*)53	0 to 20 mA	Relay/pulse ^{††}			
CN76(*)63	0 to 10 Vdc	Relay/DC pulse ^{††}			

* Specify 0 for standard unit, 1 for alarm unit; for alarms, for an additional cost. **††** These outputs are logic jumper selectable between relay and DC pulse, or between DC pulse and AC SSR.

Ordering Example: CN76133-485, CN76000 controller with dual relay/DC pulse outputs, alarms and optional RS485 communications.

Accessories

Model No.	Description	
DPP-4	¹ / ₁₆ DIN panel punch	
CNQUENCHARC	Noise suppression kit for mechanical relay models driving AC contactors or solenoids	